# **Rosemount Ultrasonic**

# 3107 Level and 3108 Flow Transmitters



- Non-contacting measurement with no moving parts
- Fast and simple to install and configure
- Continuous measurement of level, contents (volume), or open channel flow
- MCERTS certified version for use with Rosemount 3490 Series Control Unit
- Loop-powered 4-20mA with HART® output
- Factory sealed (IP68) for use in wet-wells and sumps up to 39 ft. (12 m) deep
- Rugged all UPVC construction ideal for application on exposed sites such as reservoirs, rivers, remote works, and effluent treatment plants



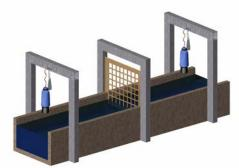


# Overview of the Rosemount 3107 and 3108




Rosemount 3107 Level Transmitter

Rosemount 3108 Flow Transmitter



Differential measurement with two Rosemount 3107 transmitters



Open channel Flow Measurement with a Rosemount 3107 transmitter and Rosemount 3490 controller unit

# Measurement principle

The 3107 and the 3108 are based on ultrasonic technology. Ultrasonic pulse signals are transmitted and reflected from the liquid surface. The transmitter 'listens' for reflected signals (echoes) and measures the time-delay between transmitting and receiving.

The distance to the liquid surface is automatically calculated using the computed time-delay.

The 3107 has an integrated sensor for automatically compensating the Distance for temperature effects.

The 3108 has a factory fitted remote temperature sensor to continuously measure the air temperature around the transmitter. It then computes the speed of sound in air, automatically compensating Distance for temperature effects.

The level measurement (Bottom Reference minus Distance) is sent through the 4–20 mA and HART output.

## Features and benefits

- Eliminates problems experienced with contacting instrumentation
- Simple set-up and operation
- Minimal maintenance after installed
- Low cost of installation and commissioning
- Process downtime minimized
- Non-contacting measurement with no moving parts
- Sealed rugged UPVC housing
- Corrosion resistant UPVC wetted material
- Factory fitted with up to 164 ft. (50 m) of two-core cable
- 4-20 mA loop-powered
- Operating range to 39 ft. (12 m)
- Measures liquid height, distance to liquid, volume, or flow in open channels
- Certified Intrinsically Safe and used for level (or distance) measurements in hazardous areas
- Automatic temperature compensation

#### **Contents**

Overview of the Rosemount 3107 and 3108	page 2
Rosemount 3107 Level Transmitter Ordering	page 4
Rosemount 3108 Flow Transmitter Ordering	page 5
Rosemount 3107 and 3108 Spares and Accessories	page 6

Specifications pag	ge 7
Product Certificationspag	e 10
Dimensional Drawingspago	e 11

# **Special features**

#### Advanced software features

■ Learn routine (false echo registration)

The transmitter can learn to ignore up to four false echoes caused by the pulse signal reflecting off obstructions, until the actual level is seen.

■ Empty tank mapping

When a tank is empty, the transmitter can learn to ignore up to four false echoes, without the need for user interaction.

■ Present depth

The bottom reference can be automatically set using a known user-entered depth.

■ Set as empty

When the tank is empty, the bottom reference can be automatically reset to the measured distance.

■ Distance offset

The distance to the surface can be adjusted by a user-entered positive or negative offset value.

■ Level offset

The level can be adjusted by a user-entered positive or negative offset value

■ Bottom blanking

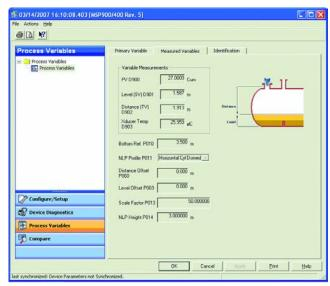
The transmitter can be set to ignore an area of the tank bottom to avoid false echoes from obstructions.

# **Applications**

- Storage tank levels
- Open channel flow
- Effluent pits
- Reservoir level
- Buffer tanks
- Filter bed level

# Choosing the right model

■ Each model of the 3100 Series has been designed for a specific purpose, as shown in the table here:



Easy Programming Using A Field Communicator Or AMS™ Suite: Intelligent Device Manager

Application	Model	Range
Simple level measurement		
within a tank, sump, or	3107	39-ft. (12 m) range
reservoir		
Differential level		
measurement	3107	39-ft. (12 m) range
(2 x Transmitters and	3108	11-ft. (3,3 m) range
1 x Rosemount 3490)		
Open channel flow or	3108	11-ft. (3,3 m) range
volume measurement	3100	11-11. (3,3 111) Talige

# **Rosemount 3107 Level Transmitter Ordering**

Specification and selection of product materials, options, or components must be made by the purchaser of the equipment. See page 7 for more information on Material Selections.

#### Table 1. Rosemount 3107 ordering information

★The Standard offering represents the most common models and options. These options should be selected for best delivery. The Expanded offering is manufactured after receipt of order and is subject to additional delivery lead time.

Model	Product Description	
3107	Ultrasonic level transmitter, 39 ft. (12 m) range	
Signal Ou	tput	
Standard		Standard
Н	4–20 mA with HART communication	*
Housing N	Material	
Standard		Standard
Р	UVPC	*
Cable Len	gths	
Standard		Standard
1	10 ft. (3 m)	*
2	65 ft. (20 m)	*
3	164 ft. (50 m)	*
Wet-side	Material	
Standard		Standard
P	UVPC	*
Process C	onnection	
Standard		Standard
N1 <sup>(1)</sup>	1-in. NPT thread	*
G1 <sup>(2)</sup>	1-in. BSPP thread	*
Certificat	es	
Standard		Standard
l1	ATEX Intrinsically Safe	*
12	INMETRO Intrinsically Safe	*
13	NEPSI Intrinsically Safe	*
15	FM Intrinsically Safe	*
16	CSA Intrinsically Safe	*
17	IECEx Intrinsically Safe	*
IM <sup>(3)</sup>	Technical Regulation Customs Union (EAC) Intrinsically Safe	*
	arm Options <sup>(4)(5)</sup>	
Standard		Standard
C4	Namur NE43 alarm and saturation levels, high alarm	*
C5	Namur NE43 alarm and saturation levels, low alarm	*
C8	Standard Rosemount alarm and saturation levels, low alarm	*
Special Ce	ertification Option	
Standard		Standard
Q4	Certificate of functional test	*
Typical M	odel Number: 3107 H P 1 P G1 I1	

- (1) Choosing this option implies US (Imperial) units of measurement are required for the default configuration. Configuration can be changed on-site.
- (2) Choosing this option implies Metric units of measurement are required for the default configuration. Configuration can be changed on-site.
- (3) Contact an Emerson Process Management representative for additional information.
- (4) When no Special Alarm option code is selected, the configuration is a high alarm, and standard Rosemount alarm and saturation levels.
- (5) See "Electrical" on page 7 for more information about the saturation levels and alarm signal indication.

# **Rosemount 3108 Flow Transmitter Ordering**

Specification and selection of product materials, options, or components must be made by the purchaser of the equipment. See page 7 for more information on Material Selections.

### Table 2. Rosemount 3108 ordering Information

★The Standard offering represents the most common models and options. These options should be selected for best delivery. The Expanded offering is manufactured after receipt of order and is subject to additional delivery lead time.

Model	Product Description	
3108	Ultrasonic Open Channel Flow Transmitter with remote temperature sensor, 11 ft. (3,3 m) range	
Signal Ou	tput	
Standard		Standard
Н	4–20 mA with HART communication	*
Housing N	Material	
Standard		Standard
Р	UVPC	*
Cable Len	gths	
Standard		Standard
2	65 ft. (20 m)	*
Wet-side	Material	
Standard		Standard
Р	UVPC	*
Process C	onnection	
Standard		Standard
N1 <sup>(1)</sup>	1-in. NPT thread	*
N2 <sup>(1)</sup>	1-in. NPT thread with 1-in. NPT to <sup>3</sup> / <sub>4</sub> -in. NPT female conduit adaptor	*
G1 <sup>(2)</sup>	1-in. BSPP thread	*
G2 <sup>(2)</sup>	1-in. BSPP thread with 1-in. BSPP to M20 female conduit adaptor	*
Certificat	es	
Standard		Standard
l1	ATEX Intrinsically Safe	*
12	INMETRO Intrinsically Safe	*
13	NEPSI Intrinsically Safe	*
15	FM Intrinsically Safe	*
16	CSA Intrinsically Safe	*
17	IECEx Intrinsically Safe	*
IM <sup>(3)</sup>	Technical Regulation Customs Union (EAC) Intrinsically Safe	*
•	arm Options <sup>(4)(5)</sup>	
Standard		Standard
C4	Namur NE43 alarm and saturation levels, high alarm	*
C5	Namur NE43 alarm and saturation levels, low alarm	*
C8	Standard Rosemount alarm and saturation levels, low alarm	*
-	ertification Option	
Standard		Standard
Q4	Certificate of functional test	*
Typical M	odel Number: 3108 H P 2 P N 1 I5	

- (1) Choosing this option implies US (Imperial) units of measurement are required for the default configuration. Configuration can be changed on-site.
- (2) Choosing this option implies Metric units of measurement are required for the default configuration. Configuration can be changed on-site.
- (3) Contact an Emerson Process Management representative for additional information.
- (4) When no Special Alarm option code is selected, the configuration is a high alarm, and standard Rosemount alarm and saturation levels.
- (5) See "Electrical" on page 7 for more information about the saturation levels and alarm signal indication.

# Rosemount 3107 and 3108 Spares and Accessories

Specification and selection of product materials, options, or components must be made by the purchaser of the equipment. See page 7 for more information on Material Selections.

## Table 3. Rosemount 3107 and 3108 spare parts and accessories

★The Standard offering represents the most common models and options. These options should be selected for best delivery. The Expanded offering is manufactured after receipt of order and is subject to additional delivery lead time.

Spares and Accesso	ries	
Standard		Standard
03107-7001-0001	Flange Mounting, 1-in. NPT to 3-in. ASME B16.5 Class 150, PVC	*
03107-7001-0002	Flange Mounting, 1-in. NPT to 4-in. ASME B16.5 Class 150, PVC	*
03107-7002-0001	Flange Mounting, 1-in. BSPP to PN10 DN80, PVC	*
03100-7002-0002	Flange Mounting, 1-in. BSPP to PN10 DN100, PVC	*
03107-7003-0001	Submersion shield for the 3107/3108	*
03107-7003-0002	316 Stainless Steel Suspension Bracket and 1-in. locknut (supplied with the 3107 and the 3108)	*
03107-7003-0003	Conduit adaptor boss, 1-in. BSPP female to M20 x 1.5 female	*
03107-7003-0004	Conduit adaptor boss, 1-in. NPT female to <sup>3</sup> / <sub>4</sub> -in. NPT female	*
03107-7003-0005	Head Verification Device 304 stainless steel for use with 3107 or 3108 transmitters (Figure 1)	*

Figure 1. Rosemount Head Verification Device



The HVD is recommended for open channel flow applications to allow checking and certification of the transmitter. It features a target plate at a fixed distance from the transmitter face. The target plate is moved under the transmitter to verify the transmitter accuracy.

# **Specifications**

## **General**

#### **Product**

 Rosemount 3107 and 3108 Ultrasonic Transmitters: Level, Content (Volume), and Open channel flow measurement

## Measurement principle

■ Ultrasonic, time-of-flight

# **Measuring performance**

### Measurement range

- 3107: 1 to 39 ft (0,3 to 12 m)
- 3108: 1 to 11 ft (0,3 to 3,3 m)

## Blanking distance (dead zone)

■ 12 in. (0,3 m)

#### **Level resolution**

■ Better than 0.06 in. (1 mm)

## Level accuracy under reference conditions<sup>(1)</sup>

- $\pm$  0.1 in. (2,5 mm) for measured distance < 3.3 ft. (1 m)
- $\pm$  0.25% of distance for measured distance > 3.3 ft. (1 m)

## Ultrasonic pulse rate

■ 1 per second (user configurable 0.5 to 2.0 seconds)

# **Configuration**

### **Output Process Variable (PV)**

 Level (Linear or Scaled), Content (Volume), or Open Channel Flow

#### Configuration tools

Field Communicator,
 Rosemount 3490 Series Universal Control Unit, or
 Rosemount AMS™ Suite

## **Electrical**

#### **Cable**

■ Factory fitted 2-core shielded cable for external power supply and communication

#### Cable sheath

■ PVC

## Cable length

10, 65, or 164 ft. (3, 20, or 50 m). All cables may be shortened or extended on site

### **External power supply**

- 12 to 40 Vdc (non-hazardous area)
- 12 to 30 Vdc (hazardous area)

### Earthing

■ Connect the cable screen to earth

## **Communication (signal output)**

■ Analog 4-20 mA, HART

### Signal on alarm

- Standard: Low = 3.75 mA. High = 21.75 mA
- Namur NE43: Low = 3.6 mA. High = 22.5 mA

#### Saturation levels

- Standard: Low = 3.9 mA. High=20.8 mA
- Namur NE43: Low = 3.8 mA. High = 20.5 mA

## **Electrical parameters**

■ Ui = 30 V, li = 120 mA, Pi = 0,82 W, Ci = 5 nF, Li = 27 mH

# **Physical specifications**

#### **Materials selection**

■ Emerson provides a variety of Rosemount product with various product options and configurations including materials of construction that can be expected to perform well in a wide range of applications. The Rosemount product information presented is intended as a guide for the purchaser to make an appropriate selection for the application. It is the purchaser's sole responsibility to make a careful analysis of all process parameters (such as all chemical components, temperature, pressure, flow rate, abrasives, contaminants, etc.), when specifying product, materials, options and components for the particular application. Emerson Process Management is not in a position to evaluate or guarantee the compatibility of the process fluid or other process parameters with the product, options, configuration or materials of construction selected.

# Materials used in construction of Rosemount 3107 and 3108

#### Body and wet-side material

■ UPVC (stabilized)

<sup>(1)</sup> Temperature: 68 °F (20 °C), Pressure: 1013 mbar (atmospheric pressure), Relative Humidity: 50%, calm and stable water surface.

#### **Lock nut**

■ Glass filled nylon

## Mechanical

## Mounting thread size

- 1-in. NPT or 1-in. BSPP
- See "Rosemount 3107 and 3108 Spares and Accessories" on page 6 for optional mounting accessories

## Weight of transmitter

■ 3.1 lb with 10 ft. cable, 4.1 lb with 65 ft. cable, and 5.8 lb with 164 ft. cable

(1,4 kg with 3 m cable, 1,9 kg with 20 m cable, and 2,6 kg with 50 m cable)

# Measuring

## **Temperature compensation**

- 3107: Automatic with integral temperature compensation
- 3108: Automatic with factory fitted remote temperature sensor for dynamic temperature compensation

## **Environment**

## **Ambient temperature**

■ -40 to 140 °F (-40 to 60 °C)

#### **Process temperature**

■ -40 to 140 °F (-40 to 60 °C)

#### **Process pressure**

■ -4 to 44 psi (-0,25 to 3,0 bar)

### **Ingress protection**

■ IP68 to 33 ft. (10 m)

## **Electromagnetic compatibility**

■ EN 61326-1:2006

#### Certifications

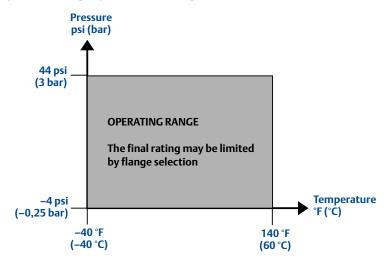
- CE-mark, FM, CSA, EAC<sup>(1)</sup>, INMETRO, NEPSI, ATEX, or IECEx, dependent on order code
- The Rosemount 3108 is MCERTS<sup>(2)</sup> certified

<sup>(1)</sup> Contact an Emerson Process Management representative for additional information.

<sup>(2)</sup> The Rosemount 3108 forms part of an MCERTS certified system when used with a Rosemount 3490 Series Control Unit.

# Temperature and pressure ratings

The process temperature and pressure rating depends on the design of the transmitter in combination with the flange materials.



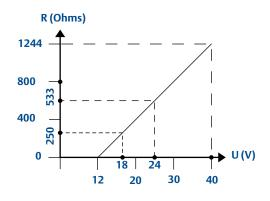
Process Temperature and Pressure Diagram for Rosemount 3107 and 3108

## **Load limitations**

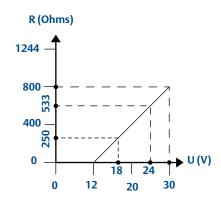
A Field Communicator requires a minimum load resistance of 250 Ohms within the loop in order to function properly. Communication with a Rosemount 3490 Series control unit does not require additional resistance.

The maximum load resistance can be determined from these diagrams:





**Intrinsically Safe Installations** 



Rosemount 3107 and Rosemount 3108

#### Note

R = Maximum Load Resistance

U = External Power Supply Voltage

# **Product Certifications**

# **Approved manufacturing locations**

- Rosemount Inc.
  - Chanhassen, Minnesota, USA
- Mobrey Limited
  - Slough, United Kingdom
- Emerson Process Management Asia Pacific Private Limited
   Singapore

# **European directive information**

The EC declaration of conformity for all applicable European directives for this product can be found on the Rosemount website at www.rosemount.com. A hard copy may be obtained by contacting your local sales office.

#### ATEX directive (94/9/EC)

 Emerson Process Management complies with the ATEX Directive

### Pressure Equipment Directive (PED) (97/23/EC)

■ The 3107 and 3108 are outside the scope of PED Directive

#### Electro Magnetic Compatibility (EMC) (2004/108/EC)

■ EN 61326-1:2006

# MCERTS certification (3108 only)

■ Sira certificate number: MC080131

# **Hazardous locations certifications**

## **European approvals**

#### ATEX intrinsically safe approval

I1 Certificate Number: SIRA 09ATEX2299X Intrinsically Safe for II 1 G, Ex ia IIC Ga T6 ( $T_{amb}$  –40 to 55 °C), T4 ( $T_{amb}$  –40 to 60 °C) Ui = 30 V, Ii = 120 mA, Pi = 0,82 W, Ci = 5 nF, Li = 27  $\mu$ H IP66. IP68

#### **American and Canadian approvals**

#### Factory Mutual (FM) intrinsically safe approval

Intrinsically Safe for Class 1, Division 1, Groups A, B, C, D Zone Marking: Class I, Zone 0, AEx ia IIC Temperature Code T6 (T<sub>a</sub> = 55 °C) Temperature Code T4 (T<sub>a</sub> = 60 °C) Intrinsically Safe when installed in accordance with Rosemount drawing 71097/1300 IP66, IP68

# Canadian Standards Association (CSA) intrinsically safe approval

16 Certificate Number: 02 CSA 1352094 X Ex ia IIC Intrinsically Safe when installed with certified barriers meeting transmitter entity parameters: Ui = 30 V, Ii = 120 mA, Pi = 0,82 W, Ci = 5 nF, Li = 27 μH Temperature Codes: T4 at Ta = -40 to 60 °C or T6 at Ta = -40 to 55 °C

## Rest of the world approvals

#### **INMETRO Intrinsic safety approval**

I2 Certificate: NCC 12.1229 X Intrinsic safety: Ex ia IIC T6 Ga (-40°C ≤ Ta ≤ +55°C), Ex ia IIC T4 Ga (-40°C ≤ Ta ≤ +60°C)

### **NEPSI intrinsically safe approval**

13 3107 certificate: GYJ111055X Intrinsic safety: Ex ia IIC T4/T6 Ta (see table in the certificate) 3108 certificate: GYJ111056X

3108 certificate: GYJ111056X Intrinsic safety: Ex ia IIC T4/T6 Ta (see table in the certificate)

#### **IECEx** intrinsically safe approval

17 Certificate Number: IECEx SIR 09.0124X Ex ia IIC Ga T6 ( $T_a$  = -40 to 55 °C), T4 ( $T_a$  = -40 to 60 °C) Ui = 30 V, Ii = 120 mA, Pi = 0,82 W, Ci = 5 nF, Li = 27 μH IP66, IP68

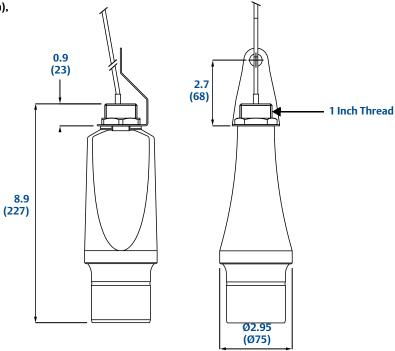
# Technical Regulation Customs Union (EAC) intrinsically safe approval

IM Contact an Emerson Process Management representative for additional information.

# **Dimensional Drawings**

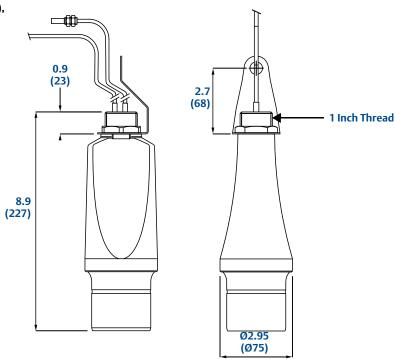
# 3107 threaded mounting

Note: Dimensions are in inches (mm),



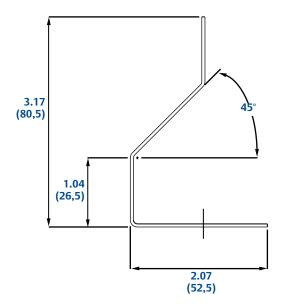
# 3108 threaded mounting

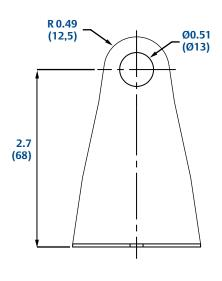
Note: Dimensions are in inches (mm),

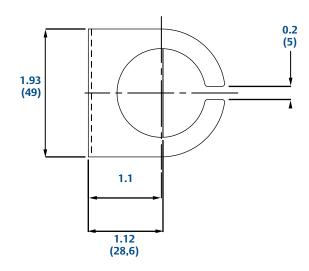


# 1-inch NPT/BSPP Bracket Kits

Note: Dimensions are in inches (mm).







July 2014

Emerson Process Management Rosemount Inc.

8200 Market Boulevard Chanhassen, MN 55317 USA T (USA) 1 800 999 9307 T (International) +1 952 906 8888 F +1 952 906 8889 www.rosemount.com

#### **Emerson Process Management**

Neuhofstrasse 19a CH 6341 Baar Switzerland T+41 (0) 41 768 61 11 F+41 (0) 41 76 1 87 40 www.rosemount.com Emerson FZE P.O. Box 17033 Jebel Ali Free Zone Dubai UAE T+971 4 811 8100 F+971 4 886 5465

www.rosemount.com

## Emerson Process Management

Asia Pacific Pte Ltd
1 Pandan Crescent
Signapore 128461
T +65 6777 8211
F +65 6777 0947
Service Support Hotline: +65 6770 8711
Email: Enquiries@AP.EmersonProcess.com
www.rosemount.com

Emerson Process Management Latin America

1300 Concord Terrace, Suite 400 Sunrise Florida 33323 USA T + 1 954 846 5030 www.rosemount.com

**Emerson Beijing Instrument Co** 

No. 6 North Street, Hepingli Dongcheng District, Beijing 100013 China T+8610 6428 2233 F+8610 64287640 www.rosemount.com

Standard Terms and Conditions of Sale can be found at www.rosemount.com\terms\_of\_sale The Emerson logo is a trade mark and service mark of Emerson Electric Co. Rosemount and the Rosemount logotype are registered trademarks of Rosemount Inc. All other marks are the property of their respective owners.

© 2014 Rosemount Inc. All rights reserved.

